# Neo-Dyn<sup>®</sup> Series 130P Pressure Switch/Tamper Resistant



### **DESCRIPTION**

Compact, versatile pressure switch for low to mid-range pressure applications. Features efficient Nega-Rate® Belleville disc spring for stable set points, vibration resistance and field adjustability through the pressure port. Once adjustments are made and switch is installed, it becomes tamper proof.

Operating Pressure Data								
Adjustable Range Number	Adjustable Set Point Range		Deadband	Maximum Recommended	Proof			
	Increasing	Decreasing	(approximate)	System Pressure	Pressure			
1	2 to 12	1 to 11	1	600	1000			
2	10 to 30	7 to 27	3	600	1000			
3	30 to 50	25 to 45	5	600	1000			
4	50 to 70	44 to 64	6	600	1000			
5	70 to 120	60 to 110	10	600	1000			
6	120 to 170	105 to 155	15	600	1000			

All values given in psig.

# **Standard Specifications**

#### **Electrical**

Snap action electrical switch recognized by Underwriters' Laboratories, Inc. and CSA International

#### **Electrical Connection**

1/2 NPT male conduit connection with PVC insulated 18 AWG, 18" long leads

#### **Pressure Connection**

1/4 NPT Male

#### Temperature Range\*

Ambient: -40°F to +180°F

 $(-40^{\circ}\text{C to } +82^{\circ}\text{C})$ 

Media: -40°F to +300°F

 $(-40^{\circ}\text{C to} + 149^{\circ}\text{C})$ 

\*Temperature limits change with O-Ring selection

# **Adjustment**

1/8" allen wrench through port

# **Shipping Weight**

Approximately 13 ounces

# Ordering Sequence — Select desired option for each category

#### **OPTIONS**

#### **Wetted Material**

- Aluminum port, Teflon coated polyimide diaphragm, Buna-N O-Ring
- 316 stainless steel port, Teflon coated polyimide diaphragm, Buna-N O-Ring

#### Adjustable Range

1	1 psig dec. to	12 psig inc.	(0.1 bar dec. to	0.8 bar inc.)
2	7 psig dec. to	30 psig inc.	(0.5 bar dec. to	2.1 bar inc.)
3	25 psig dec. to	50 psig inc.	(1.7 bar dec. to	3.4 bar inc.)
4	44 psig dec. to	70 psig inc.	(3.0 bar dec. to	4.8 bar inc.)
5	60 psig dec. to	120 psig inc.	(4.1 bar dec. to	8.3 bar inc.)
6	105 psig dec. to	170 psig inc.	(7.2 bar dec. to	11.7 bar inc.)

#### **Electrical Form**

- 11 amp, 1/4 hp at 125 or 250 VAC; 5 amp resistive, 3 amp inductive at 28 VDC; .5 amp resistive at 125 VDC
- 11 amp, ½ hp at 125 or 250 VAC; 5 amp resistive, 3 amp inductive at 28 VDC; .5 amp resistive at 125 VDC

Meets or exceeds the requirements of NEMA Type 3, 3R, 3S, 4, 4X and 13

#### Miscellaneous

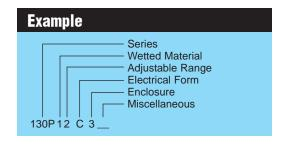
- Epoxy paint exterior extra protection for severe environments
- Viton O-Ring
- EPR O-Ring C
- 1/2 NPT Conduit box with terminal strip
- M Gold electrical contacts for extremely low current applications
- 72" Electrical free leads
- Stainless steel diaphragm (Wetted Material 4 only)
- UL and CSA approved and CE Mark

### Special (Consult representative or factory)

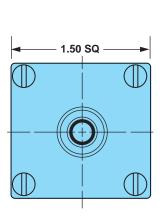
Non-catalog adjustable range and/or set point, deadband and proof pressure

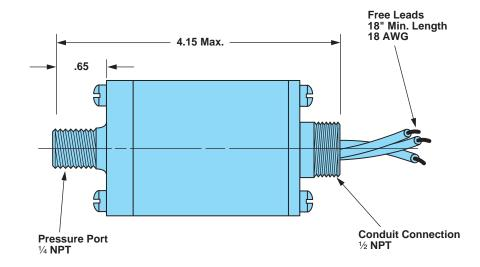
# **Ordering Procedure**

- When factory presetting is desired, stipulate set point, increasing or decreasing
- Insert available option number or letter designation as required

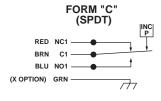



# **Envelope Dimensions**





# **Electrical Form**





# **Basic Principles of Design**

