

DESCRIPTION

Compact, versatile pressure switch with built to order set points. This easy to install switch features the efficient Nega-Rate[®] Belleville disc spring for the set and forget application.

(NEMA 4X, 7, 9 and 13)

Operating Pressure Data

		Fixed Set Point Range		Maximum Recommended	Proof
	Series	Increasing	Decreasing	System Pressure	Pressure
	115P	2 to 70	1.5 to 64	Up to 600	Up to 1000
	115PP	71 to 250	65 to 220	Up to 600	Up to 1000

All values given in psig.

Standard Specifications

Deadband (Differential)

The deadband can be selected anywhere from 1.5 psig or 8% (whichever is greater) to 45% of the set point

Electrical

Snap action electrical switch assembly listed by Underwriters' Laboratories, Inc., Factory Mutual and CSA International

Electrical Connection

1/2 NPT male conduit connection with PVC insulated 18 AWG, 18" long leads

Pressure Connection

1/4 NPT Male

Temperature Range*

Ambient: -40°F to +180°F

	$(-40 \ C \ 10 + 02 \ C)$
Media:	-40°F to +300°F
	(-40°C to +149°C)

*Temperature limits change with O-Ring selection. See Electrical Assembly specification sheet for Temperature Class Ratings.

Shipping Weight

Approximately 14 ounces

Ordering Sequence — Select desired option for each category

OPTIONS

Set Points

115P between 1.5 psig dec. and 70 psig inc. 115PP between 65 psig dec. and 250 psig inc. (.10 bar dec. and 4.8 bar inc.) (4.5 bar dec. and 17 bar inc.)

Wetted Material

- Aluminum port, Teflon coated polyimide diaphragm and Buna-N O-Ring 1
- 4 316 Stainless steel port, Teflon coated polyimide diaphragm and Buna-N O-Ring

Electrical Form

- 11 amp, 1/4 hp at 125 or 250 VAC; 5 amp resistive, 3 amp inductive at 28 VDC; С .5 amp resistive at 125 VDC
- CC 11 amp, 1/4 hp at 125 or 250 VAC; 5 amp resistive, 3 amp inductive at 28 VDC; .5 amp resistive at 125 VDC

Enclosure

Explosion proof, hermetically-sealed electrical assembly, leads factory sealed, 6 P/N 057-0770 (C Form) and P/N 057-0771 (CC Form); Underwriters' Laboratories, Inc. listed (File E56677), CSA International certified (File LR34146), and Factory Mutual Approved (File J.I.1R5A9.AE) for Division 1 and 2; Class I, Groups A, B, C and D; Class II, Groups E, F and G Hazardous Locations (NEMA Type 7 and 9.

Miscellaneous

- Epoxy paint exterior extra protection for severe environments
- В Viton O-Ring - refer to Wetted Material
- С EPR O-Ring - refer to Wetted Material
- Stainless steel housing н
- 3/4 NPT conduit box with terminal strip (Groups C & D only) L
- Μ Gold electrical contacts for extremely low current applications
- ATEX approval Ν
- R 72" Electrical free leads
- Stainless steel diaphragm (wetted material 4 only) S

W Stainless steel screws (automatically furnished with Miscellaneous Option A and Wetted Material 4)

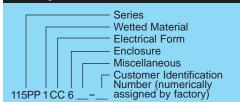
Special (Consult representative or factory)

- Pressure port per AS4395E04
- Electrical connection per MS33678-10SL-3P

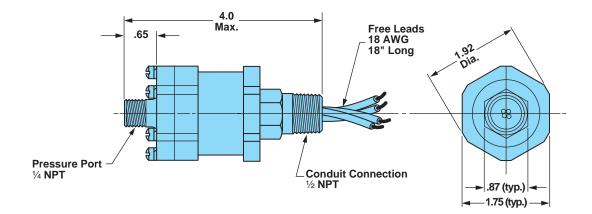
Ordering Procedure

- Specify set point, increasing or
- decreasing Specify deadband if pertinent
- Specify system pressure
- Specify proof pressure
- Specify media
- Insert available option as required

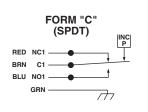
Example




Envelope Dimensions



Electrical Form





Basic Principles of Design

